

SUPERSOIL

250-390 HP



Soil tiller and stone crusher of the high performance class

The SUPERSOIL is a powerful tiller and stone crusher for the toughest jobs. It tills the soil, grinds roots and stumps up to a depth of 30 cm, and works hard by crushing stones up to 40 cm in diameter.

Optional lateral skids with ripper points facilitate penetration into the soil and allow a maximum working depth also in particularly hard ground.

This powerful machine incorporates the mulched material into the ground, where it decomposes into nutrient-rich soil. The innovative ADAM™ system optimizes alignment for ground work.

Standard version and specifications

- > Crushes stones up to 40 cm [16"] Ø, mulches wood up to 50 cm [20"] Ø
- > Tills the soil as deep as 30 cm [12"] and deeper, depending on working conditions
- > Working speed 0-2 km/h
- > ISO 3-point rear linkage cat. 3 central fixed
- > Gearbox 1000 U/min
- > Double gear belt drive
- > Integrated torque limiter
- > ADAM™ alignment system
- > Chassis made of wear-resistant steel with internal replaceable plates
- > Tempered counterknives, anvil bar and crushing grid
- > Hydraulically operated hood
- > Chain protection
- > Narrow in-depth skids
- Rotor: combination of fixed hammers ULTRA MONO PROTECT V-LOCK and lateral EXTREME

Optional configuration and accessories

- > PTO drive shaft with or without torque limiter
- > Hydraulically operated compacting roller
- > Skids with dig in leading edge
- > Skids with ripper point



▶️ YouTube www.youtube.com/seppimulcher

Technical requirements

- > Creep speeds (max. 0,5 km/h) or CVT continuously variable transmission
- > Hydraulic three-point tractor linkage

Specifications · SUPERSOIL	ecifications · SUPERSOIL Nominal power 250-390 HI	
Working width	225 cm [88"]	250 cm [98"]
Overall width	269 cm [106"]	294 cm [116"]
Depth	178 cm [70"]	178 cm [70"]
Depth including roller	252 cm [99"]	252 cm [99"]
Height	152 cm [60"]	152 cm [60"]
Weight (base value w/o options)	4.625 kg [10,200 lb]	5.100 kg [11,240 lb]
Weight including roller (base value)	5.100 kg [11,240 lb]	5.600 kg [12,350 lb]
Toothed belts	2	2
ULTRA MONO PROTECT + EXTREME	66 + 12	73 + 12





Fixed hammer with tips made of tungsten carbide ULTRA MONO PROTECTTM



Lateral fixed hammers with tips made of tungsten carbide EXTREME™

Alignment system ADAM™







ADAM™ alignment system (equipped as standard): Hydraulic tilting of the mulcher with PTO shaft alignment while keeping equal and W-shaped PTO shaft angles. This prevents damage to the PTO shaft and supports an ideal adaptation to the conditions of the ground

-> faster working, higher lifting, longer lifetime of the PTO shaft






Adjustable anvil bar & crushing grid to adjust the degree of mulching


Hydraulically operated compacting roller for depth control, may also be used as guard frame incl. roller scraper (option)


Narrow depth-in skids are standard. Available optionally are skids with dig in leading edge or skids with ripper point for use in especially hard soil






























SEPPI M. SpA/AG Italy
Zona Artigianale 1 Handwerkerzone
I-39052 Caldaro/Kaltern (BZ)
T. +39 0471 963 550
www.seppi.com

SEPPI M. USA
Division of SEPPI M. SpA
9077 Gold Park Drive
West Chester, OH 45011
T. +1 513 443 6339

www.youtube.com/seppimulcher





Tel: 0332 351 0144 dempo@dempogroup.com www.dempogroup.com